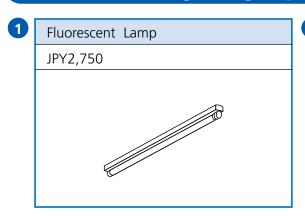
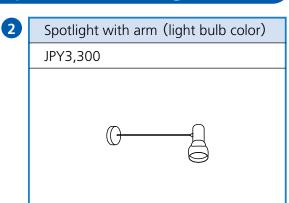
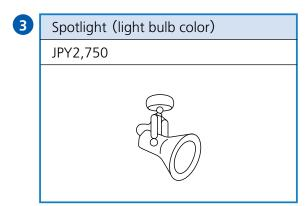
Electricity

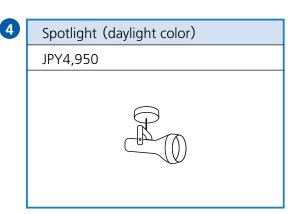
- In case of using the Rental Display System, it is not required to submit this form.
- The Rental Display System includes basic electrical service. In case you need extra lighting, it is required to fill in "Electrical Service (I)" to apply.
- If you require extra lighting, note that the additional primary wiring and branch circuit construction is required, regardless of the current wiring circuit construction and electrical consumption.
- Exhibitors are requested to refrain from bringing their own lighting equipment to avoid any electrical trouble on site. If there are any other items you require, contact the official contractor directly.
- Total price is calculated by adding the amount in (A), (C) and (D). Amount in (C) and (D) depend on the wattage of the lighting equipment you order.
- Amount indicated in (C) includes both construction and electricity consumption charge.
- Amount in (C) and (D) will be automatically charged according to the equipment you order. The period or the span in which the electricity is consumed is irrelevant. e.g. Either when the electricity was consumed from 8:00am (move-in time) or from 10:00am, the amount charged in (C) and (D) will be the same.

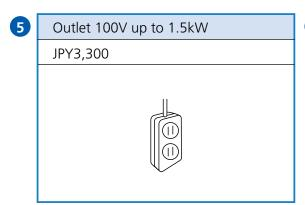
Rental Lighting Equipment Catalogue

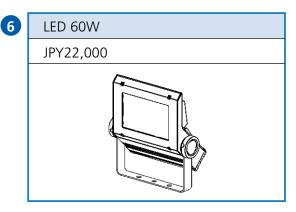












^{*10%} consumption tax included.

^{*}Order these equipment by submitting the form "Electrical Service (II)".

MUST SUBMIT

			<u> </u>		
Electrical Service (I)					
Send this Form to:	SUZUKI DENKI Co., Ltd. Contact: Ms. Arai TEL: +81-3-3842-8201 FAX: +81-3-3845-3040 E-mail: event@suzukidenki.co.jp		Sep. 11 (Fri)		
Show Title	N.	Booth #:	_		
Company	Name:				
Contact (Mr./Ms.):		TEL:			
E-mail:		FAX:			
or exhibite	ors who do not apply for the Rental Display Syste	m, it is required to a	pply for this service to use electricity in		

your booth. Please fill in the blanks below and submit via E-mail or FAX.

Summary of Total Cost:

Sub-Total of (A)	JPY
Sub-Total of (C)	JPY
Sub-Total of (D)	JPY
Grand Total (A)+(C)+(D)	JPY


Primary Wiring Service for:

- -Space Only Exhibitors
- -Rental Display System Exhibitors who request a different power supply

100V single phase	50Hz	kW	JPY
200V single phase	50Hz	kW	JPY
200V three phase	50Hz	kW	JPY

Position

• Please specify the position of the main switch or submit a booth layout which indicates the position of the main switch.



Front of Booth

Send confirmation of order to:

Name:	TEL:
E-mail:	FAX:

Send invoice to:

Name:	TEL:
Company:	FAX:
E-mail:	

Payment to be made via:

☐ Credit card (AMEX, VISA or Master) ☐ Japanese yen (cash)

Notes for Application:

- Forward all inquiries via **FAX or E-mail**. (See the contact details above.)
- Submit a **booth layout** which indicates all of your equipment and wattage per each.

< SUPPLY HOURS >

The 2nd day of move-in noon - 10:00pm

8:00am - the end of the show The 1st day of the show 8:30am - the end of the show The 2nd day of the show 8:30am - the end of the show The last day of the show

*Contact directly to the contractor for early / late electrical supply or any other inquiries.

Method of Payment

Official contractor will visit your booth to collect payment during the show period either in Japanese yen (cash) or the following credit cards (AMEX, VISA or Master).

Electrical Service (II)

Send this Form to:

SUZUKI DENKI Co., Ltd.

Contact: Ms. Arai

TEL: +81-3-3842-8201 FAX: +81-3-3845-3040

E-mail: event@suzukidenki.co.jp

Sep. 11 (Fri)

Show Title:	Booth #:
Company Name:	
Contact (Mr./Ms.):	TEL:
E-mail:	FAX:

Your electrical contractor: _____

Person in charge: Mr./Ms. ______ TEL: _____

Connections at 100V (Secondary Wiring)

*10% consumption tax included

Lighting Equipment	Amount*				Watts	
1. Fluorescent Lamp	JPY 2,750 ×	pcs.= JPY			pcs.=	W
2. Spotlight with arm (light bulb color)	JPY 3,300 ×	pcs.= JPY			pcs.=	W
3. Spotlight (light bulb color)	JPY 2,750 ×	pcs.= JPY			pcs.=	W
4. Spotlight (daylight color)	JPY 4,950 ×	pcs.= JPY			pcs.=	W
5. Outlet 100V up to 1.5kW	JPY 3,300 ×	pcs.= JPY	(W) ×	pcs.=	W
6. LED 60W	JPY 22,000 ×	pcs.= JPY			pcs.=	W
	Total Amount (A) - IPV		T _t	otal Watts	(R) –	W

*Please contact the contractor when you need outlets for 200V.

Primary Wiring

Total Watts (B)	Amount (C)
under 1kW	JPY 10,450
1.01~2.0kW	JPY 20,900
2.01~3.0kW	JPY 31,350
3.01~4.0kW	JPY 41,800
Above 4.01kW	JPY 10,450/1.0kW

Total Watts (B) Amount (D)

under 1.5kW
1.51~3.0kW JPY 5,500

3.01~4.5kW JPY 7,700

4.51~6.0kW JPY 9,900

Above 6.01kW JPY 2,200/1.5kW

Branch Circuit

Construction